
GL 65 S

with motion detector EAN 4007841 069476 Article number 069476





Function description

The GL 65 S floor and path luminaires provide elegance around the house. Made of high-quality aluminium and a luminaire body made of opal glass, they are a perfect match for the L 605 S wall luminaire and our L 620 CAM SC camera sensor luminaire. In the sensor version, it reliably detects any movement at 180° with a range of 8 m. With an elegant soft light start, the GL 65 S provides pleasant and safe lighting for driveways and paths. Also available without sensor.

Technical specifications

With lamp	Yes, LED lamp
Manufacturer's Warranty	3 years
Settings via	Potentiometers
With remote control	No
Version	with motion detector
PU1, EAN	4007841069476
Application, place	Outdoors
Application, room	outdoors, garden, front door, courtyard & driveway, all round the building
Colour	Anthracite
includes sheet of self-adhesive numbers	No
Installation site	Stand mounted
Impact resistance	IK03
IP-rating	IP44
Protection class	I

Reach, radial	$r = 6 \text{ m } (57 \text{ m}^2)$
Reach, tangential	$r = 8 \text{ m} (101 \text{ m}^2)$
Photo-cell controller	Yes
Luminous flux total product	575 lm
Measured luminos flux (360°)	575 lm
Total product efficiency	66 lm/W
Colour temperature	3000 K
Lamp	LED cannot be replaced
LED cooling system	Passive Thermo Control
LED cooling system Soft light start	Passive Thermo Control Yes
Soft light start	Yes
Soft light start Functions	Yes Motions sensor, Potentiometer
Soft light start Functions Twilight setting	Yes Motions sensor, Potentiometer 10 – 2000 Ix
Soft light start Functions Twilight setting Time setting	Yes Motions sensor, Potentiometer 10 – 2000 lx 5 s – 15 Min.

Subject to technical modifications

Sensor-switched LED outdoor light

GL 65 S

with motion detector EAN 4007841 069476 Article number 069476



Technical specifications

Ambient temperature	-20 - 40 °C
Housing material	Aluminium
Cover material	Glass opal
Mains power supply	220 – 240 V / 50 – 60 Hz
Output	8,7 W
Average rated life expectancy of power supply unit at 25°C	> 36000 h
Sneak-by guard	No
Electronic scalability	No
Mechanical scalability	Yes

Interconnection	No
Basic light level function in per cent	10 %
Basic light level function percentage, from	10 %
Basic light level function percentage, up to	10 %
Colour Rendering Index CRI	= 80
Detection angle	180 °

Subject to technical modifications

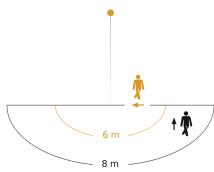
Sensor-switched LED outdoor light

GL 65 S

with motion detector EAN 4007841 069476 Article number 069476

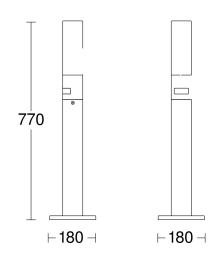


Detection Zone

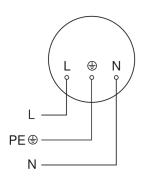


Possible mounting height: -Orange: radial Black: tangential

Dimension Drawing



Circuit diagram



Circuit diagram

