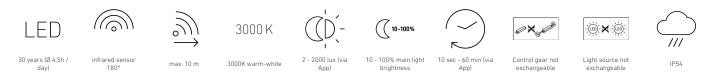
Sensor-switched LED outdoor light



with motion detector & Bluetooth EAN 4007841 085261 Article number 085261







Function description

Upright house lighting. Sensor L 42 SC outdoor light for elegant design and lighting accents around the house. With a new generation sensor, 180° detection and long-life STEINEL LED system (3000 K). Easy commissioning, setting up and networking via the Bluetooth Mesh combined with the free STEINEL app. Featuring a soft light start, basic light, main light and neighbouring group function. Includes practical cover clips to precisely set out the detection area. Plastic-free packaging.

Technical specifications

Dimensions (L x W x H)	105 x 131 x 306 mm	Reach, tangential	r = 10 m (157 m ²)
With lamp	Yes, STEINEL LED system	Photo-cell controller	Yes
Manufacturer's Warranty	3 years	Abdeckmaterial Lieferumfang	Cover clips
Settings via	Connect Bluetooth Mesh	Luminous flux total product	1010 lm
With remote control	No	Measured luminos flux (360°)	1010 lm
Version	with motion detector & Bluetooth	Colour temperature	3000 K
PU1, EAN	4007841085261	Lamp	LED cannot be replaced
Application, place	Outdoors	Service life LED L70B50 (25°)	> 60000 h
Application, room	outdoors, front door, all round the building, terrace / balcony	Soft light start	Yes
		Continuous light	selectable
Colour	Anthracite	Functions	Motions sensor, Light sensor
includes sheet of self-adhesive numbers	No	Twilight setting	2 – 2000 lx
		Time setting	10 s – 60 Min.
Installation site	wall	Basic light level function	Yes
Impact resistance	IK03		10s-60 min, OFF, Brightness-
IP-rating	IP54	Basic light level function time	controlled
Protection class	I	Main light adjustable	10 - 100 %

https://www.steinel.de

Subject to technical modifications

10.2023 Page 1 from 3

Sensor-switched LED outdoor light



with motion detector & Bluetooth EAN 4007841 085261 Article number 085261



Technical specifications

Ambient temperature	-20 - 40 °C	
Housing material	Aluminium	
Cover material	Plastic, opal	
Mains power supply	220 – 240 V / 50 – 60 Hz	
Output	13 W	
Average rated life expectancy of power supply unit at 25°C	> 60000 h	
Mounting height max.	2,50 m	
Slave modeselectable	Yes	
Electronic scalability	Yes	
Mechanical scalability	Yes	
Reach, radial	r = 4 m (25 m ²)	

Twilight setting TEACH	Yes
Interconnection	Yes
Type of interconnection	Master/master, Master/slave
Basic light level function in per cent	0 - 100 %
Basic light level function percentage, from	0 %
Basic light level function percentage, up to	100 %
Interconnection via	Bluetooth Mesh Connect
Colour Rendering Index CRI	= 82
Optimum mounting height	2 m
Detection angle	180 °

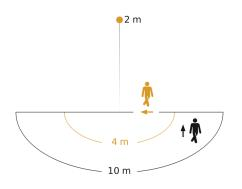
Sensor-switched LED outdoor light



with motion detector & Bluetooth EAN 4007841 085261 Article number 085261



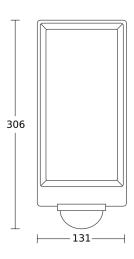
Detection Zone

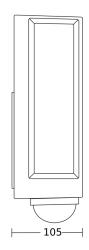


Possible mounting height: 1,80 m – 2,50 m Orange: radial Black: tangential

Circuit diagram Bluetooth

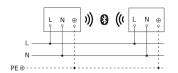
Dimension Drawing





Circuit diagram Bluetooth





Subject to technical modifications